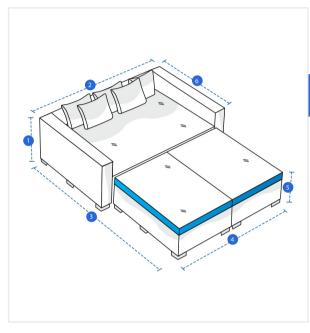


How to Measure Outdoor Daybed Covers - Design 12

Measurement Instruction

- Give exact measurement from edge to edge.
- ✓ We add 1" to 2" leeway on the given width/depth for easy pull-in and pull-out.
- The height dimensions will remain same as provided by you.



Measurement (Inches)

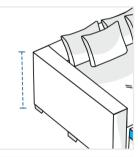
- 1. Height
- 2. Width

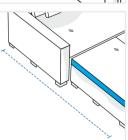
- 3. Depth
- 4. Front Width
- 6. Depth #2

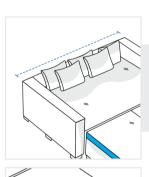
- 5. Front Height

1. Height:

Height of the Outdoor Daybed





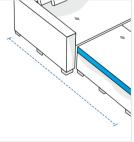


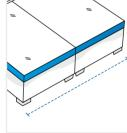
2. Width:

Width of the Outdoor Daybed

3. Depth:

Depth of the Outdoor Daybed



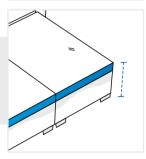


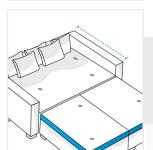
4. Front Width:

Front Width of the Outdoor Daybed

5. Front Height:

Front Height of the Outdoor Daybed





6. Depth #2:

Depth (Side #2)

We encourage you to upload the image of the article you need the cover for - this helps our team ensure covers are designed keeping your requirements in mind.