✓ We add 1" to 2" leeway on the given width/depth for easy pull-in and pull-out.

# Covers&all

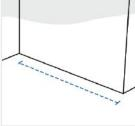
### How to Measure L-shaped Island Kitchen Covers - Left

#### **Measurement Instruction**

- Give exact measurement from edge to edge.
- The height dimensions will remain same as provided by you.
- **Measurement (Inches)** 1. Front Left 2. Front Right Width Width 3. Right Depth 4. Height 6. Back Left 5. Back Right Width Width 8. Grill Hood 7. Grill Hood Width Height 7 9. Grill Hood 10. Counter Depth Incl Handle Edge to Grill & Burner Knobs 11. Corner to Grill 12. Left Depth

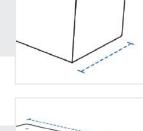
**1. Front Left Width:** Front width of the Kitchen - Right side

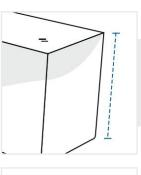




**2. Front Right Width:** Front width of the Kitchen - Left side

**3. Right Depth:** Depth of Kitchen - Left Side





**4. Height:** Height of the Kitchen (Excluding Grill hood - Only Kitchen Table)

**5. Back Right Width:** Back Width of Kitchen - Left Side

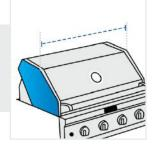


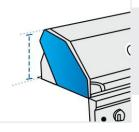


6. Back Left Width: Back Width of Kitchen - Right Side



#### **7. Grill Hood Width:** Width of the Grill Hood



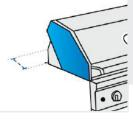


**8. Grill Hood Height:** Height of the Grill hood from Kitchen Table

## 9. Grill Hood Depth Incl Handle & Burner Knobs:

Grill Hood Depth Incl Handle & Burner Knobs

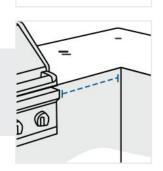




**10. Counter Edge to Grill:** Counter Edge to Grill

#### 11. Corner to Grill:

Distance between Right end of table to Grill





**12. Left Depth:** Depth of Kitchen - Right Side

We encourage you to upload the image of the article you need the cover for - this helps our team ensure covers are designed keeping your requirements in mind.