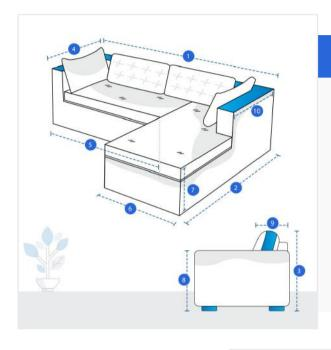


How to Measure L Shape Sofa Covers - Design 5

Measurement Instruction

- Give exact measurement from edge to edge.
- The height dimensions will remain same as provided by you.
- ✓ We add 2" and 3" leeway on the given width/depth for easy pull-in and pull-out.



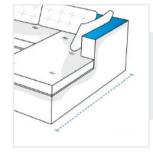
Measurement (Inches)

- 1. Length of Back - Left
- 3. Back Height from Ground to Cushion
- 5. Length of Front - Left
- 7. Height from Ground to Cushion
- 9. Depth of Back rest Incl Cushion

- 2. Length of Back - Right
- 4.Depth Left
- 6. Length of Front - Right
- 8. Front Height
- 10. Depth Right

1. Length of Back - Left: Length of Back - Left of the Sofa

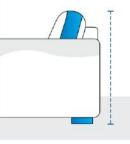


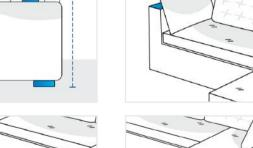


2. Length of Back - Right: Length of Back - Right of the Sofa

3. Back Height from Ground to **Cushion:**

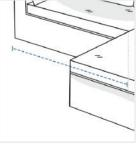
Back Height from Ground to Cushion





4. Depth - Left: Depth - Left of the Sofa

5. Length of Front - Left: Length of Front - Left of the Sofa





6. Length of Front - Right:

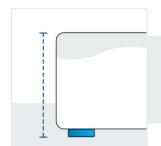
Length of Front - Right form the Sofa



7. Height from Ground to Cushion:

Height from Ground to Cushion

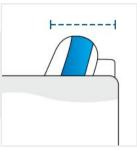


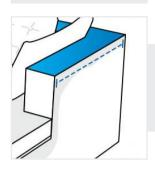


8. Front Height:

Front Height of the Sofa







10. Depth - Right: Depth - Right of the Sofa

We encourage you to upload the image of the article you need the cover for - this helps our team ensure covers are designed keeping your requirements in mind.