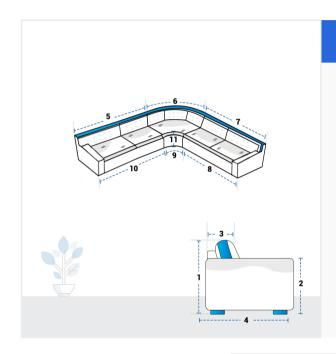


How to Measure L Shape Curved Sofa Cover

Measurement Instruction

- ✓ Give exact measurement from edge to edge.
- ✓ The height dimensions will remain same as provided by you.
- ✓ We add 2" and 3" leeway on the given width/depth for easy pull-in and pull-out.



Measurement (Inches)

- 1.Back Height
- 3. Cushion Depth
- 5. Back Width Left Arm
- 7. Back Width Right Arm
- 9. Front Curve
- 11. Front Height at Curve


- 2. Front Height
- 4. Seat Depth
- 6. Back Curve
- 8. Front Width Right Arm
- 10. Front Width Left Arm



1. Back Height:

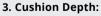
Back Height of the L Shape Sofa



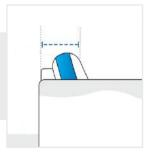


2. Front Height:

Front Height of the L Shape Sofa




Cushion Depth of the L Shape Sofa



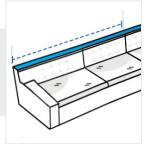



4. Seat Depth:

Seat Depth of the L Shape Sofa



Back Width Left Arm of the L Shape Sofa





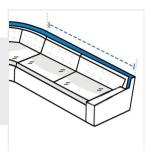
6. Back Curve:

Back Curve of the L Shape Sofa



7. Back Width Right Arm:

Back Width Right Arm of the L Shape Sofa



8. Front Width Right Arm: Front Width Right Arm of the



Front Width Right Arm of the L Shape Sofa



Front Curve of the L Shape Sofa





10. Front Width Left Arm: Front Width Left Arm of the L Shape Sofa

11. Front Height at Curve: Front Height at Curve of the L Shape Sofa

