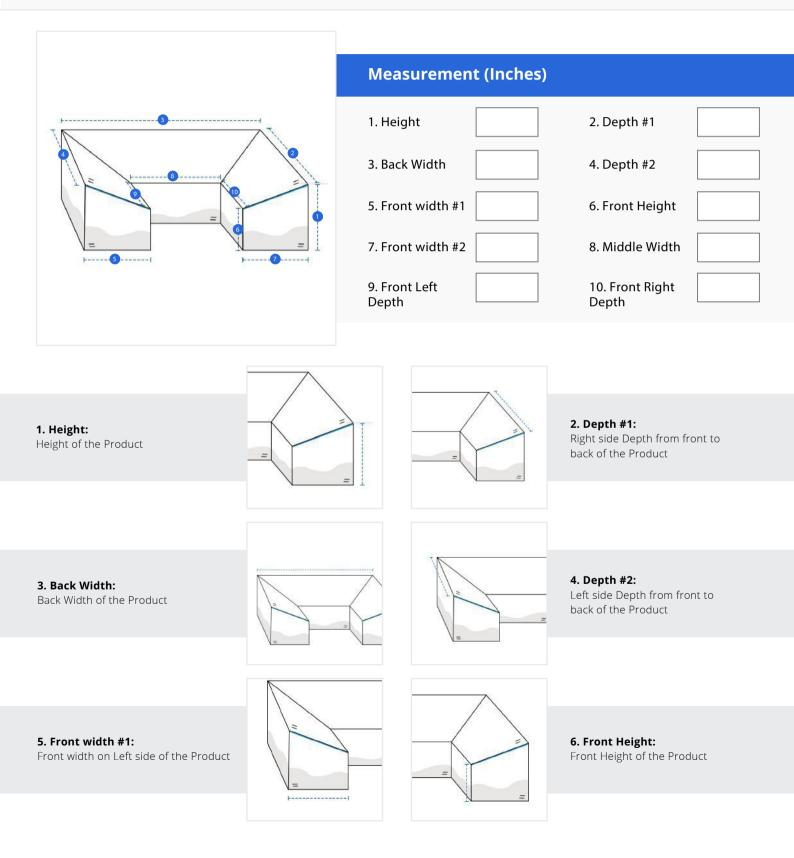
"We add upto 2" leeway on the given width/depth for easy pull-in and pull-out."

Covers & all

How to Measure Custom Covers - Design 7

Measurement Instruction

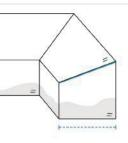
- Give exact measurement from edge to edge.
- The height dimensions will remain same as provided by you.

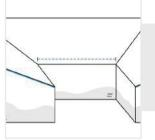




7. Front width #2:

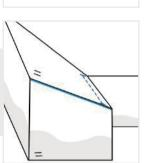
Front width on right side of the Product

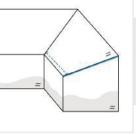




8. Middle Width: Middle width of the Product

9. Front Left Depth: Front Left Depth of the Product





10. Front Right Depth: Front Right Depth of the Product