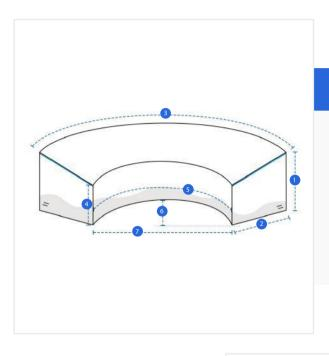


# **How to Measure Custom Covers - Design 12**

# **Measurement Instruction**

- Give exact measurement from edge to edge.
- ✓ The height dimensions will remain same as provided by you.
- → "We add upto 2" leeway on the given width/depth for easy pull-in and pull-out."



# **Measurement (Inches)**

- 1. Height
- 2. Depth
- 4. Front Height

3. Back Width (curved)5. Inner Width

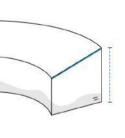
(Curved)

- 6. Front Depth

- 7. Front Width (Straight)

1. Height:

Height of the Product





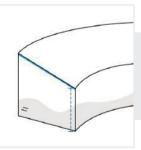
### 2. Depth:

Depth of the Product

#### 3. Back Width(curved):

Back Width(curved) of the Product





#### 4. Front Height:

Front Height of the Product

# 5. Inner Width (Curved):

Inner Width (Curved) of the Product





# 6. Front Depth:

Front Depth of the Product



# 7. Front Width (Straight):

Front Width (Straight) of the Product



We encourage you to upload the image of the article you need the cover for - this helps our team ensure covers are designed keeping your requirements in mind.