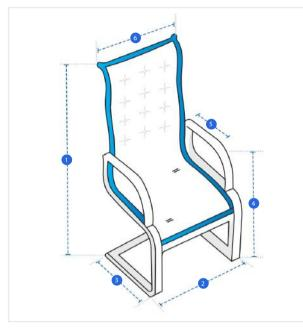


How to Measure Chair Cover - Design 18

Measurement Instruction

- Give exact measurement from edge to edge.
- ✓ We add 1" to 2" leeway on the given width/depth for easy pull-in and pull-out.
- ✓ The height dimensions will remain same as provided by you.



Measurement (Inches)

- 1. Height
- 2. Width

- 3. Depth
- 4. Front Height

- 5. Arm to Back Depth
- 6. Back Width

1. Height:

Height of the Chair





Width of the Chair

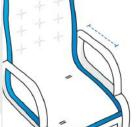


Depth of the Chair



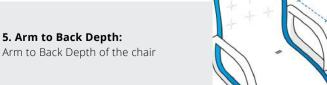
4. Front Height:

Front Height - Ground to Arm (Or ground to seat if no arm)



6. Back width:

Back Width of the Chair



We encourage you to upload the image of the article you need the cover for - this helps our team ensure covers are designed keeping your requirements in mind.