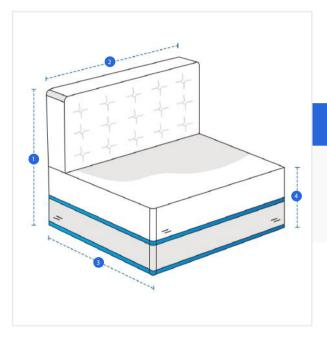


# **How to Measure Armless Chair Covers**

#### **Measurement Instruction**

- ✓ Give exact measurement from edge to edge.
- ✓ We add 1" to 2" leeway on the given width/depth for easy pull-in and pull-out.
- ✓ The height dimensions will remain same as provided by you.



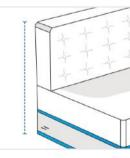
## **Measurement (Inches)**

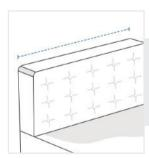
- 1. Height
- 2. Width

- 3. Depth
- 4. Front Height

#### 1. Height:

Height of the Armless Chair



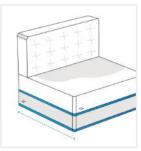




Width of the Armless Chair

## 3. Depth:

Depth of the Armless Chair





## 4. Front Height:

Front Height of Armless Chair

We encourage you to upload the image of the article you need the cover for - this helps our team ensure covers are designed keeping your requirements in mind.